

NATIONAL HELPLINE: Call or Text 1-800-522-4700 or visit ncpgambling.org/chat

NCPG Agility Grants Login Guide

As of January 27, 2022

Welcome to the NCPG Agility Grants application. To complete an application, you will be required to log in through NCPG's membership platform.

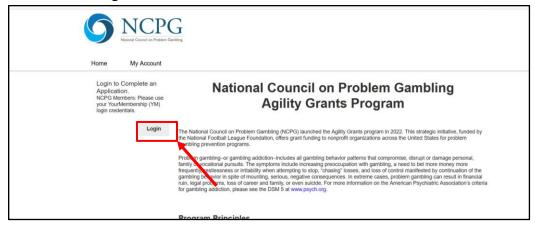
NCPG Members and non-members who already have an account: Please use your YourMembership (YM) credentials. See below (pages 1-3) for instructions.

If you DO NOT have an account in YourMembership (NCPG's membership platform): You will need to register, either as a new member or as a guest account, prior to submitting a grant application. See below (pages 3-7) for instructions.

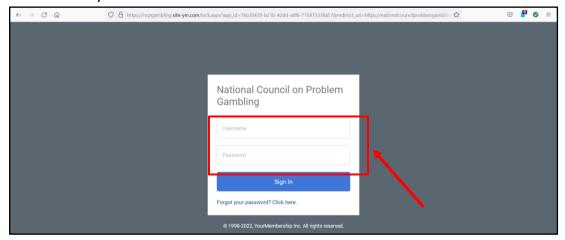
If you DO have an online account with NCPG:

Go to: https://ncpgambling.secure-platform.com/site

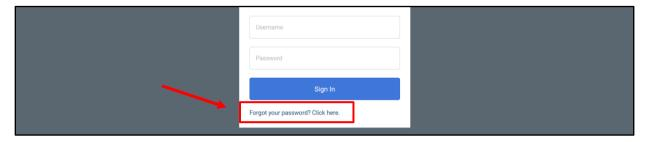
1. Click "Login".



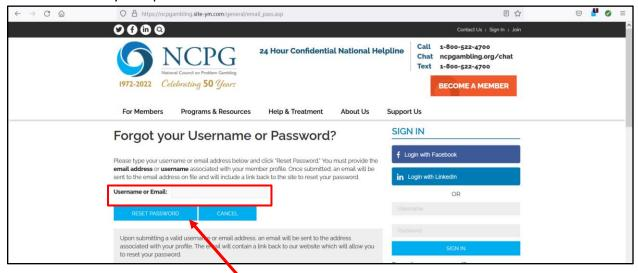
2. Enter your Username and Password.




3. If you don't know your password, click "Forgot your password? Click here.



4. To reset your password, enter your email in the "Username or Email" box and hit "Reset Password". Instructions to reset your password will be **sent to the email account associated with your NCPG profile**. Follow the instructions sent to your email. Be sure to check your spam folder!



5. Finally, return to the grants page (https://ncpgambling.secure-platform.com/site) and login with your **new password**.



End of instructions.

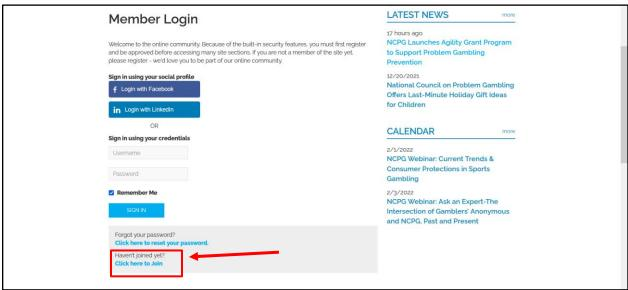
If you DO NOT have an online account with NCPG:

Go to: https://ncpgambling.site-ym.com/

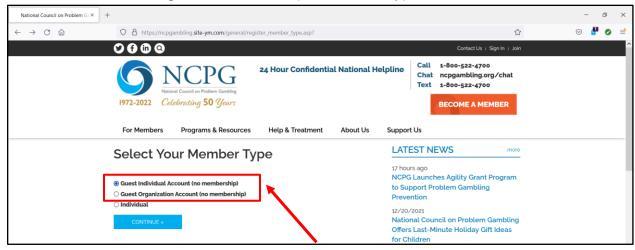
1. Click "Sign In" in the upper right corner.



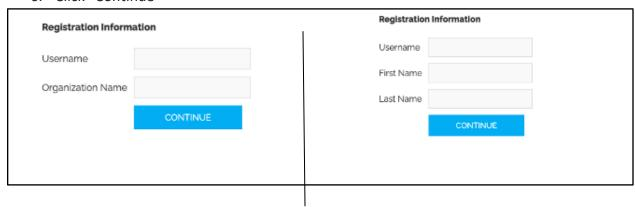
2. Scroll down to the gray box. Under "Haven't joined yet?" select "Click here to join".



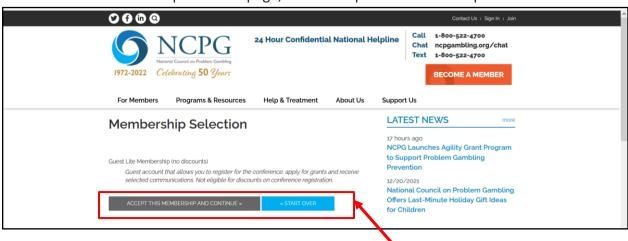
- 3. Select one of the following two options. *Note: You may submit an application from* either an individual account or organization account. Pick whichever makes the most sense for your organization.
 - a. "Guest Individual Account (no membership)"
 - b. "Guest Organization Account (no membership)"



- 4. For Guest Organization Account:
 - a. Enter a username & your organization name. (see left side below)
- 5. For Guest Individual Account:
 - a. Enter a username & your first and last name. (see right side below)
- 6. Click "Continue"



7. On the Membership selection page, click "Accept this membership and Continue".



8. Complete all the required fields in the member information form.



9. Accept Terms of Use and Submit.



10. Once you've successfully registered, you should see the following webpage:



11. Finally, go to the grants page (https://ncpgambling.secure-platform.com/site) and login with your new membership credentials.



End of instructions.